Annexure-1

Feedback is analysed based on the responses received in the Google form the link of which is provided below:

https://forms.gle/uzBLwFtj5hoctPvw5

1. STUDENT FEEDBACK ON CURRICULUM: COLLECTION 2022-23.

	Excellent	Very Good	Good	Fair	Poor
1.Utility of the syllabus of the courses in relation to the competencies	22.5%	30.2%	45 %	1.9%	0.3%
2.Extent of coverage of courses	18.6%	29.6 %	49.3 %	2.1 %	0.5%
3. Attainment of the expected course outcomes	17.7%	29.5 %	50.7 %	1.9 %	0.2 %
4. Rate the quality and relevance of the courses included into the curriculum	20.3%	31. %	47.1 %	1 %	0.1 %
5. Rate the relevance of the units in Syllabus relevant to the course	21.2%	30 %	47.4 %	1.3 %	0.2 %
6.Rate the offering of the electives in terms of their relevance to the specialization streams?	19.3	30.7 %	48.9 %	1 %	0.1 %
7.Rate the size of syllabus in terms of the load on the student.	18.8%	24.5 %	53.1 %	2.4 %	1.1%
8. Rate the evaluation scheme designed for each of the course	18.6%	27.6 %	52.4 %	1.3%	0.2 %
9. Rate the aims/objectives stated for each of the course	18.6%	30.4 %	49.3 %	1.4 %	0.2 %
10. Rate the course/syllabus in terms of good	22.8%	30.7 %	45.5 %	0.9 %	0.1 %

Convener
Internal Quality Assurance Cell
(I Q A C)
B. B. College, Asansol

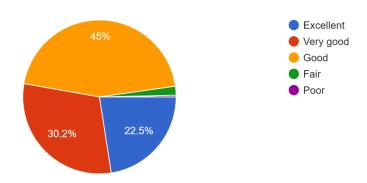
balance between Theory and Practice/Lab Works/Applications.					
11. Utility of the curriculum in increasing knowledge and perspective in the subject area	22.8%	30.7 %	45.6 %	0.9 %	0.1 %
12. Rate the sequence of the Courses	20.4%	29.9 %	48.8 %	0.7 %	0.1%
13. Rate the availability of Books/Study Materials in the College/Departmental Library relevant to the Course Curriculum/Syllabus?	19.9%,	26.4 %	47.7 %	3.2 %	2.8 %
14. Rate the division of your Course Syllabus for each semester	18.9%	26.9 %	51.3 %	2.4	0.5 %
15. Rate the Academic Calendar provided. Is it scheduled/designed properly so that the syllabus gets covered/completed within the stipulated time frame?	19.3%	25.5 %	51.5 %	2.7 %	1 %
16. Whether the curriculum is beneficial to develop any soft skills which can help during job applications/offerings?	19%	26.4 %	51.7%	1.7 %	1.1 %
17. Does the syllabus address to cross cutting issues such as environment, gender and human rights?	18.6%	26.9%	52.6%	1.7%	0.02 %
18. Rate the class room teaching in vernacular language (teaching in your mother tongue)	28.7%	37.5 %	30.4%	1.9 %	1.4 %
19. Rate the use of ICT tools by the teachers (use of Google classrooms, mobile apps, projectors, digital media, online teaching etc.)	21.5%	29.1 %	43.4%	2.4 %	3.6 %
20. Rate the skills acquired by you from the value added and add-on courses attended by you in the college	20.3%	26.2 %	45.1%	1.5 %	0.6 %

Convener
Internal Quality Assurance Cell
(I Q A C)
B. B. College, Asansol

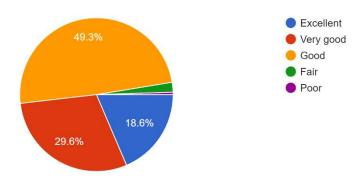
ii. Students Feedback on Curriculum: Graphical Analysis

1. How do you rate the syllabus of the courses that you have studied in relation to the competencies/outcomes as expected from the course?

1,744 responses

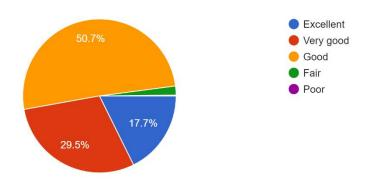


2. Extent of coverage of courses/how much materials are covered in your course syllabus? 1,744 responses

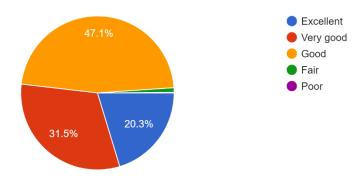


Convener
Internal Quality Assurance Cell
(I Q A C)
B. B. College, Asansol

3. How the expected course outcomes are attained, through various courses in the curriculum? 1,744 responses

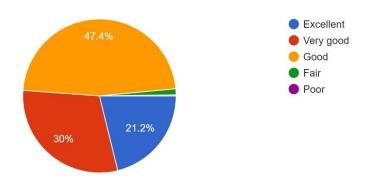


4. How do you rate the quality and relevance of the courses included into the curriculum? 1,744 responses



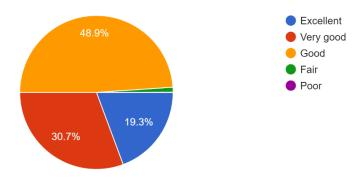
Convener
Internal Quality Assurance Cell
(I Q A C)
B. B. College, Asansol

5. How do you rate the relevance of the units in Syllabus relevant to the course? 1,744 responses



6. How do you rate the offering of the electives in terms of their relevance to the specialization streams?

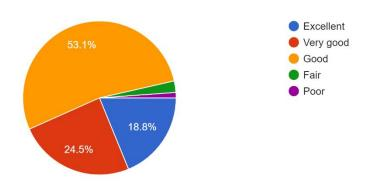
1,744 responses



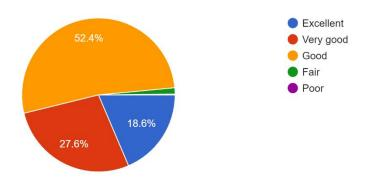
Convener
Internal Quality Assurance Cell
(I Q A C)
B. B. College, Asansol

7. Rate the size of syllabus in terms of the load on the student.

1,744 responses

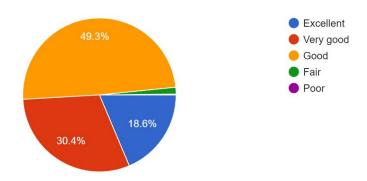


8. How do you rate the evaluation scheme designed for each of the course? 1,744 responses



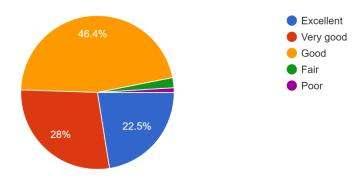
Convener
Internal Quality Assurance Cell
(I Q A C)
B. B. College, Asansol

9. How do you rate the aims/objectives stated for each of the course? 1,744 responses



10. Rate the course/syllabus in terms of good balance between Theory and Practice/Lab Works/Applications.

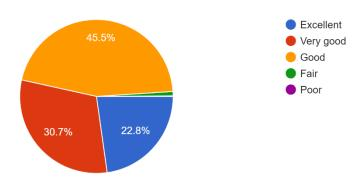
1,744 responses



Convener
Internal Quality Assurance Cell
(I Q A C)
B. B. College, Asansol

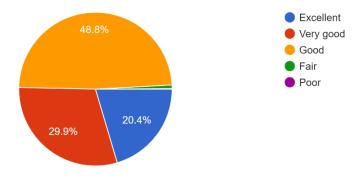
11. How do you rate the course/program of studies in terms of increasing your knowledge and perspective in the subject area?

1,744 responses



12. How do you rate the sequence of the Courses that you have studied, i.e. are they in proper sequence to what you have studied in the previous semester?

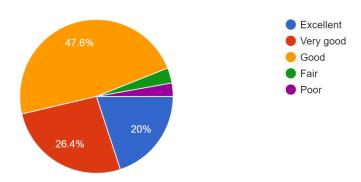
1,744 responses



Convener
Internal Quality Assurance Cell
(I Q A C)
B. B. College, Asansol

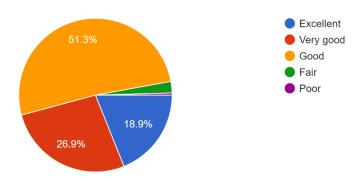
13. How do you rate the availability of Books/Study Materials in the College/Departmental Library relevant to your Course Curriculum/Syllabus?

1,744 responses



14. How do you rate the division of your Course Syllabus for each semester? Is the syllabus load equal for each semester?

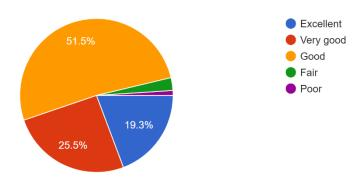
1,744 responses



Convener
Internal Quality Assurance Cell
(I Q A C)
B. B. College, Asansol

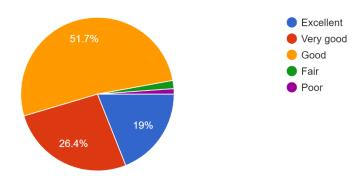
15. How do you rate the Academic Calendar provided to you? Is it scheduled/designed properly so that your syllabus gets covered/completed within the stipulated time frame?

1,744 responses

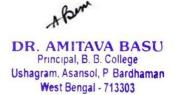


16. Whether the curriculum is beneficial for you to develop any soft skills which can help you in future during job applications/offerings?

1,744 responses

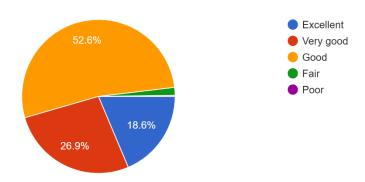




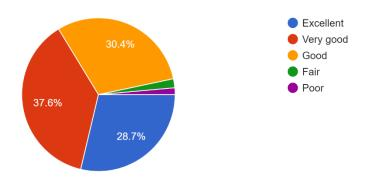


17. Does the syllabus address to cross cutting issues such as environment, gender and human rights?

1,744 responses



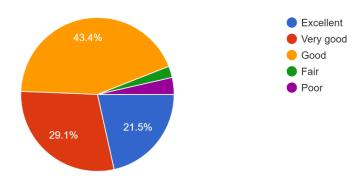
18. How do you rate class room teaching in vernacular language (teaching in your mother tongue) 1,744 responses



Convener
Internal Quality Assurance Cell
(I Q A C)
B. B. College, Asansol

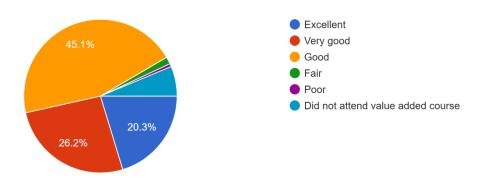
Q 19: How do you rate the use of ICT tools by the teachers (use of Google classrooms, mobile apps, projectors, digital media, online teaching etc.)?

1,744 responses



Q 20. How do you rate the skills acquired by you from the value added and add-on courses attended by you in the college

1,744 responses



Convener
Internal Quality Assurance Cell
(I Q A C)
B. B. College, Asansol

2. FACULTY FEEDBACK ON CURRICULUM: COLLECTION 2021-22

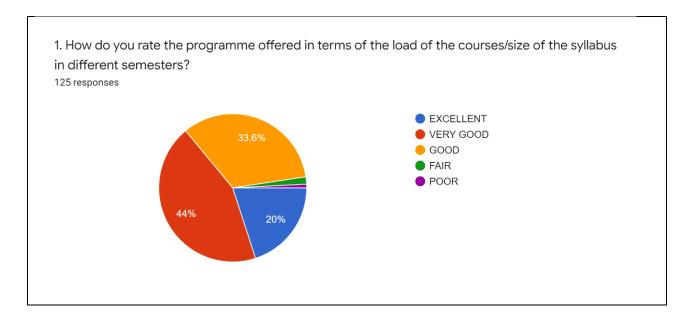
	Excellent	Very Good	Good	Fair	Poor
1. Rate the programme offered in terms of the load of the courses	20%	44%	33.6%	1.6%	0.8%
2. Rate the availability of the text and reference books in the market	16%	32%	41.6%	3%	8%
3. Rate the quality and relevance of the courses included into the curriculum	23.2%	42.4%	31.2%	1.6%	1.6%
4. Rate the ambience/infrastructure & facilities of the College for effective delivery of the academic process	33.6%	32.8%	28%	4.8%	0.8%
5. rate the courses in terms of their relevance to the latest and/or the future advancements in the field of studies/technologies	22.4%	35.2%	38.4%	3.2%	0.8%
6. Rate the outcomes student has achieved from the courses	14.4%	46.4%	37.6%	0.8%	0.8%
7. Rate the transparency of the evaluation system in the College	40.8%	36%	21.6%	0.8%	0.8%
8. Rate the transformation of your students after the completion of the course	20.8%	41.6%	36%	0.8%	0.8%
9.Rate how the curriculum has been designed to make students industry ready by imparting analytical/reasoning, language and soft skills in addition to technical competencies, as desired by the industry.	13.6%	35.2%	43.2%	5.6%	2.4%
10.Rate the offering of the electives in terms of their relevance to the specialization streams	24.8%	32.8%	41.6%	NIL	NIL
11. Rate the course/syllabus in terms of good balance between Theory and	23.2%	41.6%	30.4%	4%	0.8%

Convener
Internal Quality Assurance Cell
(I Q A C)
B. B. College, Asansol

ABun

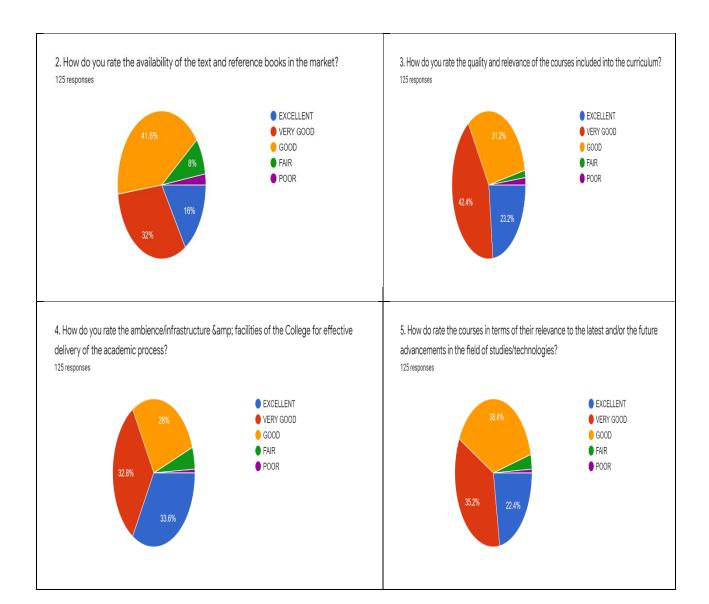
Applications/Practical in Laboratory					
12. Rate the course/program of studies in terms	32.8%	43.2%	22.4%	1.6%	NIL
of increasing your knowledge and perspective in					
the subject area					
13. Rate the course/program of studies in terms	24.8%	36%	34.4%	3.2%	1.6%
of offering sufficient number of optional papers					
14. Rate Aims and Objectives of the syllabi in	29.6%	31.2%	37.6%	0.8%	0.8%
terms of clarity to teachers					
15. Rate the Academic Calendar provided to	36.8%	32.8%	24.8%	3.2%	2.4%
you? Is it scheduled/designed properly so that					
your syllabus gets covered/completed within the					
stipulated time frame					

ii. Faculty Feedback on Curriculum: Graphical Analysis

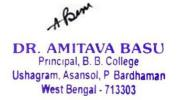


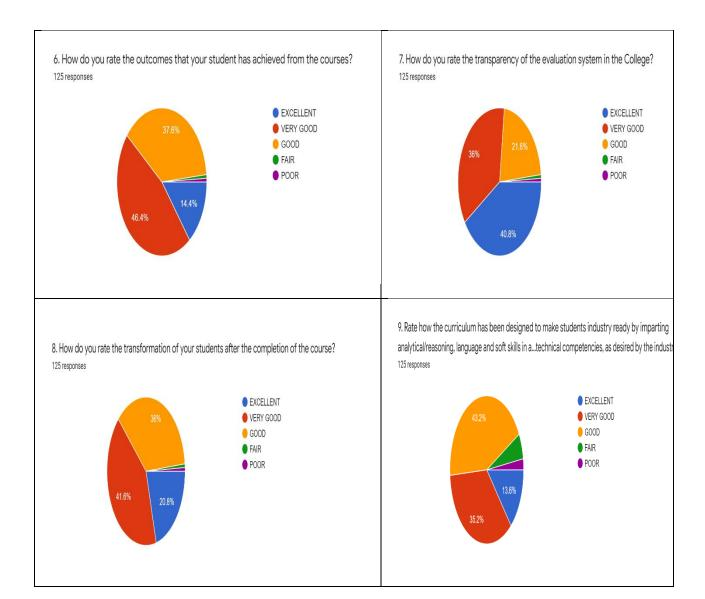


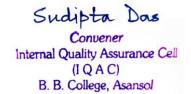


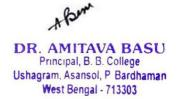


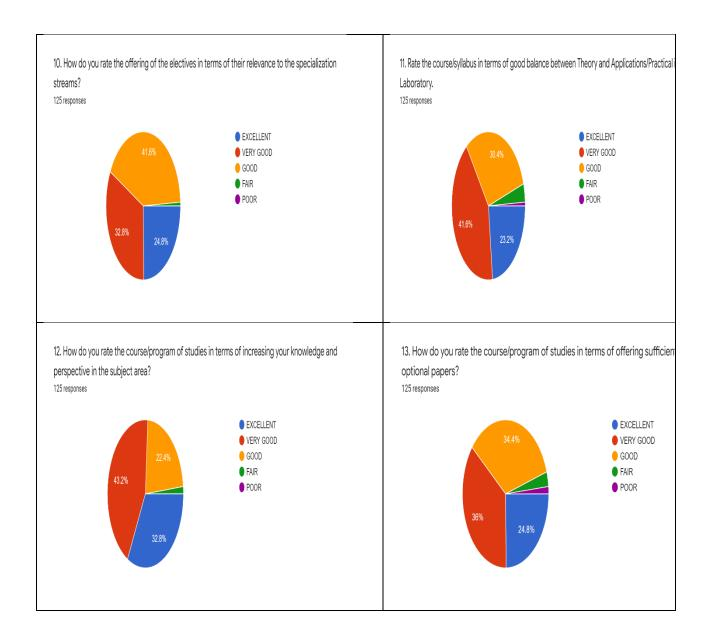




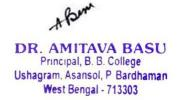


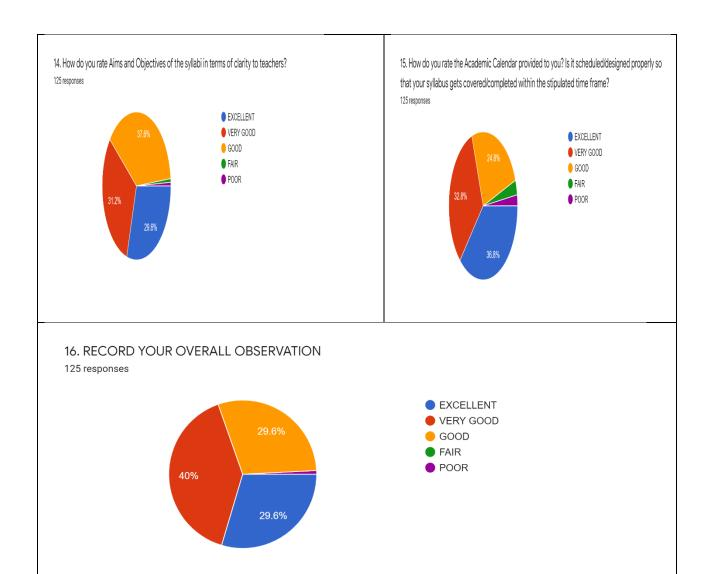












Convener
Internal Quality Assurance Cell
(I Q A C)
B. B. College, Asansol